

#### Additional Recycling Survey Results

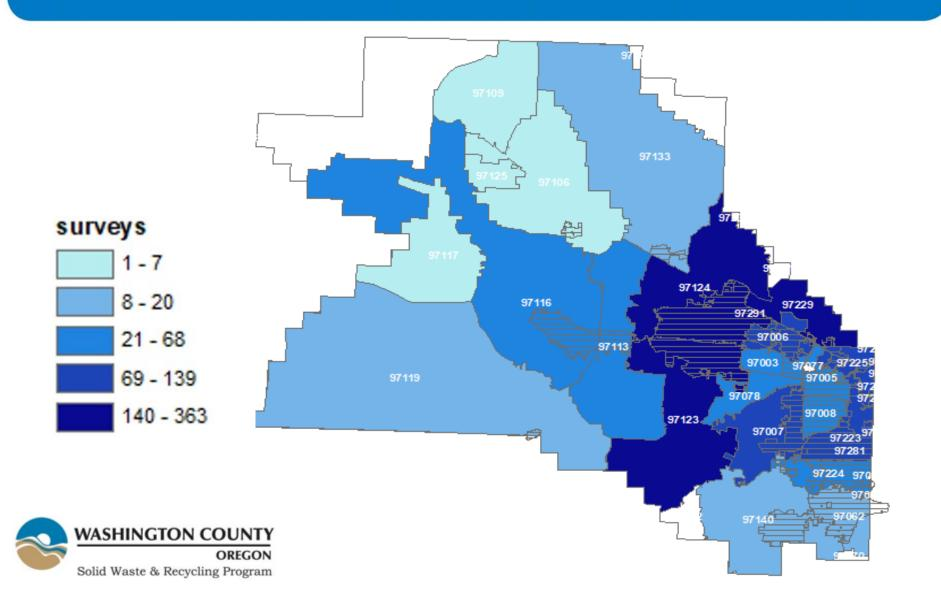
Megan Shuler
Education and Outreach Supervisor
Washington County Solid Waste and Recycling



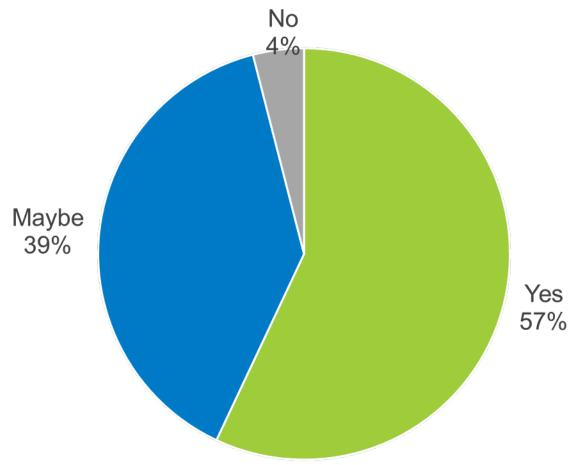
#### What we aimed to learn

- 1. Community interest in additional recycling service.
- 2. How interest corresponded with cost of service.
- 3. Which materials and collection frequency individuals are interested in.
- 4. Would low-income, multifamily and BIPOC communities be interested in or benefit from this service.

## Responses

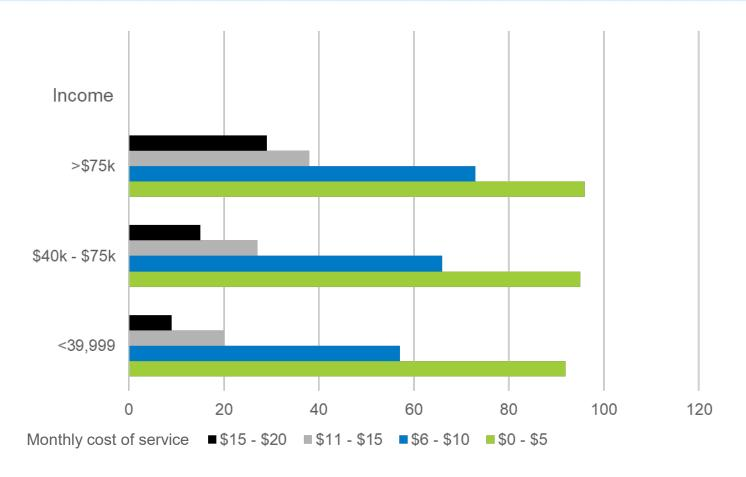


# Interest in additional recycling





## % Interested by monthly price





# Existing practices

 74% of respondents currently take materials to drop-off recycling locations.

 15% of respondents have or currently are subscribed to a similar program.

## Top items

#### Items most frequently ranked in top 3:



- Plastic bags and film
- Plastic (#1) take-out clamshells



Styrofoam (expanded polystyrene)



- Batteries
- Plastic caps and lids

## Frequency of collection

 64% expressed interest in monthly collection service over every-other-week.

In comments, several individuals also suggested:

- Quarterly or twice a year collection would be sufficient.
- Establishing local depots for collection would be an effective solution.



#### Additional feedback

- There should be a focus on reducing waste.
- This service does not benefit community members in apartments.
- Who pays for this service? Could producers or stores pay?

## Thank you!

Megan Shuler

Education and Outreach Supervisor

Washington County Solid Waste and Recycling

Megan\_Shuler@co.washington.or.us

971-404-4806

